2025

# Garbage Disposal Guidelines (ごみの分け方・出し方)

### Put garbage in a transparent bag





Kitchen garbage





agricultural chemicals or powerful drug



Non-recyclable paper products (Brush away the soil, make it under 20cm thick, under 50cm in length)



polystyrene foam



Wool yarn, Clothes (except wnite cotton T-shirts)

How to properly dispose of General Garbage

- Drain kitchen garbage well. Remove waste before disposing paper diapers.
- Different type of general garbage can be combined in the same garbage bag if the total weight is 10kg or less.
- ■Wrap broken glass in paper to ensure safe handling and write what is contained in the paper.
- ■The feces of pets which are kept at home shall be dried and put in a small bag. Then put the small bag in the "General Garbage" bag to dispose. 

  Grass, Fallen leaves, Flowers, Fruits should be put in the transparent garbage bag.

stPut out glass and plastic and polystyrene foam that are longer than 50cm as large bulky garbage.

\*About Branches or Trunks which cannot collect as General Garbage, please comfirm the section of "Garbages which the city

# Large Bulky Garbage

[2 meters in length or less] [Small crushable items] [Recyclable metal products]



Electrical home appliances (except televisions, air conditioners, refrigerators, freezers, washing machines, cloth dryers, PCs, and home appliances have rechargeable batteries which are difficult to remove small rechargeable batteries.









Bicycles, Handcarts



Pots, Flower vases Flower vases, flower pots and jars



Except Beverage Cans Cans of food, confectionery, tea leaves, powdered milk, etc.



Pillow, stuffed animals, curtain, futon, carpet, feather product









Harmful Garbage











\*Dispose incandescent lamp and LED light bulb as General Garbage.

How to properly dispose of Large Bulky Garbage

- Electrical home appliances, metal products and cans can be combined in the same transparent garbage bag if the total weight is 10kg or less. If putting garbage (except electrical home appliances, metal
- products and cans) in a transparent bag, separate them by category.

  Insulate the terminals of "Small Rechargeable Batteries" and "Mobile Batteries" with tape.(Do not hide recycling marks)

  Dispose of each Harmful Garbage and Dangerous Garbage in the transparent aarbage bag separately.
- garbage bag separately.

  If they are too big and not fit in a garbage bag, put out with a paper such as

  "Jyūdenshiki-Kaden (Rechargeable home appliances)" on it.
- Fold up futon, curtains, carpets and sheets and tie them up with strings. ■ Long items like hoses, ropes and wires must be 2m or less. Cut them to the proper length if they are too long.
  ■Remove fuel and batteries from heaters.

No need to make holes in gas or spray cans. Use up contents completely.

- ■We can recycle feather items. When you dispose down-filled quilt, it shall be separately bound to dispose.
- ■When you throw away broken glass, please wrap in papers and put in a plastic bag. Also, write' broken glass' on the plastic bag.

## Recyclable Items





(blankets, white-cotton T-shirts and sheets)



(500ml or more and white inside.)

#### How to put them out

- ■Tie up newspapers, magazines, cardboard and cloth with string. Paper cartons: rinse the inside, cut open and dry the carton.(Remove the plastic
- cap or any plastic piece before disposal.)

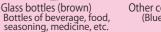
  How to put out "Miscellaneous paper"
- Fold the paper box flat and bind them with string. Put them in a paper bag and bind them up
   Remove non-paper handles (vinyl, etc.) and put out as "general waste". ■Put them out as general waste if you don't know whether it is general waste or

## Recyclable Items











Other color bottles (Blue, green, etc.)



Glass bottles (colorless and clear) Bottles of beverage, food, seasoning, medicine,etc.



Returnable bottles \*Bottles supposed to be reused 1.8-liter bottles (sake, shoyu and vineger) Beer bottles (large and medium size)

#### How to put them out

- After Rinsing alminum and steel cans, you can put them together in the same garbage bag. The screw cap is also okay
   Rinse the bottle, remove the screw cap, and separate according to color and type in the colorless garbage bag
- Be careful not to break returnable bottles.
   Oiled bottles and cosmetic bottles are also non-flammable recyclable waste (bottles)
- Items that cannot be put out as bottles (non-flammable recyclable waste)
   A bottle containing items other than food, drinks or items applying to body. (Bottles
- of agricultural chemicals or powerful drug.)
  Put out glass tableware and heat-resistant glass as general waste because of different materials from bottles

## PET bottles and caps/ White food trays

Plastic bottles







(Candy / food box, copy paper, etc.)

A Plastic bottle with this mark on a bottle or a label must be sorted.



- •Peel a label from a bottle and throw the label to general garbage. •Rinse plastic bottles (PET bottles) and the screw cap, and put them in the transparent bag separately
- White food trays (both sides are white) must be cleaned with water and collect them in a transparent bag or bind them with a
- If containers exclusive for Plastic bottle, cap or white food tray are installed at waste-collection point, throw specified garbage into each container directly without putting in transparent bag.

### The following items can not be collected by the city. therefore, bring them to Sōgō Kankyō Center in Kameyama.

- ■Waste from business activities.(offices, stores, restaurants, farms including those of side-work farmers, etc.)
- ■Lots of garbage because of moving, or pruning (over 100kg)
- When you bring branches/trunks/bamboo/bamboo grasses to Kankyo Center in Kameyama, keep the length the branches/trunks under 2m, Bamboo / Bamboo grass under 1m,
- remove the branches, and make the width under 50cm. However, if the thickness exceeds 20cm, both the thickness and length should be 50cm or less. Scrap lumber which is made by breaking down a small wooden house privately (Please contact the city in advance.Concrete, Tiles, and Slates have to be under 30cm, Length of Scrap lumber is under 2m, width is under 1m, thick is under 20 cm.)
- ■Industrial waste that can be disposed of together with general waste Examples: metal, plastic, wood,
- etc.(Prior application required.) ■Rubble generated by disaster (flood damage. fire accident)(Prior discussion is necessary.)
- Grass, Fallen leaves, Flowers, Fruits should be put in the transparent bag and dispose them as "General Garbage"

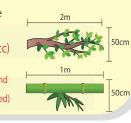
■Lead acid battery, Lead battery











#### The following items can not be collected remove fuel, oil and batteries or received by the city.

- Please cooperate with collection and recycling of the 4 items of electrical home appliances.
- OTelevisions OAir conditioners ORefrigerators & Freezers OWashing machines & Clothes dryers For details, please see the next page.
- Please ask respective retailers or professional for disposal of these items.
- Oil, gasoline, kerosene, light oil OTires except for cars and motorcycles OBodily waste and large amount of pet's feces
- ○Ashes, earth and sand ○A thing that is 2m or more ○Concrete debris Stones over sized 30cm ○Any other types of liquids
- Olndustrial waste that can not be disposed of together with general waste OExplosives
- ODomestic medical waste like injection needless that might cause infection
- Fire extinguishers and gas cylinders must be disposed of by safe collection and recycling. Disposal contractor of extinguisher waste Specified recycle contractor in Kameyama Name: Kameyama Gas Limited Company

Address: Kameyamashi Higashidai-chō 3-15 Telephone:0595-82-2338 Disposal contractor of LPG cylinder waste Ask disposal to the shop whose name is written on the cylinder. If the name

of the shop is uncertain, consult with the shop you have been dealing with or "General Incorporated Association, Mie Prefecture LP GAS Association Customer Service Center" (Address:Tsu-shi Yanaqiyamatsuoki 369-2, Telephone:059-227-9905)



Fire extinguishers and gas cylinders

Area		General Garbage	Large Bulky Garbage	Recyclable Items [Combustible]	Recyclable Items [Incombustible]	PET bottles,caps and white food trays
Α	Chōmyōji, Egamuro, Futomori, Higashidai, Higashi-machi, Higashimaru, Hitomigaoka, Hon-machi, Honmaru, Ichigasaka, Idagawa, Ijiri, Kabuto Ichiba, Kabuto Itaya, Kabuto Jinmu, Kabuto Kajigasaka, Kabuto Kitazaike, Kabuto Nakazaike, Kabuto Mukai, Kawai, Kawasaki, Kitakashima, Kita-machi, Kitayama, Komiza, Midori, Mizuhodai, Mizukigaoka, Nakayashiki, Nishimaru, Nobono, Sakae-machi, Seki-chō Ege, Seki-chō Fuji Haitsu, Seki-chō Ichinose, Seki-chō Izumigaoka, Seki-chō Kaneba, Seki-chō Kutsukake, Seki-chō Sakashita, Seki-chō Shiraki Isshiki, Seki-chō Washiyama, Shibukura, Takatsuka, Tamura, Tsubaiso, Ueno, Wada, Wakayama	Every Monday Thursday	Every Month 1st Wednesday 3rd Wednesday	Every Month 1st Friday 3rd Friday	Every Month 1st Tuesday 3rd Tuesday	Every Month 2nd Tuesday 4th Tuesday
В	Achimoto, Airisu, Anoda, Asakayama, Fuke, Futao, Hawaka, Henbōji, Higashimiyuki, Kaimoto, Kameda, Kitano, Konoshita, Kusubirao, Minamikashima, Minamino, Minamizaki, Mitsudera, Miyuki, Nakanoshō, Nishi-machi, Nomura, Ogawa, Ono, Seki-chō Echigawa, Seki-chō Fukutoku, Seki-chō Furumaya, Seki-chō Hagiwara, Seki-chō Kozaki, Seki-chō Kuga, Seki-chō Nakamachi, Seki-chō Ono, Seki-chō Shinjo, Sekigaoka, Shimonoshō, Shiraki, Sugauchi, Sumiyama, Taikōji, Tamo, Tenjin, Waga, Yamashita	Every Tuesday Friday	Every Month 2nd Wednesday 4th Wednesday	Every Month 2nd Monday 4th Monday	Every Month 2nd Thursday 4th Thursday	Every Month 1st Thursday 3rd Thursday

Televisions, air conditioners, refrigerators, freezers, drying machines and washing machines produced and sold for domestic use can be neither collected by the city nor accepted at Sōgō Kankyō Center in accordance with Home Appliance Recycling Act in effect. (Do not take apart those items. They can never be accepted even if dismantled.)

#### How to hand over those items to the retailers

- ①Ask a retailer for acceptance of any of those items if you buy a new product of the same item.
- ②If you dispose them as unnecessary items, ask a nearby retailer for acceptance of the items. 3 In any other cases than 1 and 2
- (1) Please call the following General Waste Collect and Transport companies.
  - \*Recycling, collection and transport charges require in any case. Toyoda Eisei Co., Ltd. Tel: 0595-82-1738/ Add: Anoda-chō 1870 Idagawa Seisō Co., Ltd. Tel: 0595-82-2006/ Add: Wada-chō 1267-7
  - Kameyama Nozaki Seisō sha Co., Ltd. Tel: 0595-82-0822/ Add: Kitakashima-chō 3-21 Seki Seisō Co., Ltd. Tel: 0595-96-0814/ Add: Seki-chō Hagiwara 272
- (2) Please buy a recycling ticket at a post office and bring the items directly to the following designated reception site.
  - Asahi Kinzoku Co., Ltd. Tel: 059-351-4606 / Add: Yokkaichi-shi, Shōei-chō 16-11
  - Nippon Tsūun Co., Ltd. Tel: 059-352-4155 / Add: Yokkaichi-shi, Shinshō 3-7-11
  - ●Shiga Kinkō Unyu Sōko Co., Ltd. Tel: 0595-22-1321 / Add: Iga-shi, Oda-chō 1751-5
  - Tayama Co., Ltd. Tel:059-234-8666 / Add: Tsu-shi, Takajayakomori ueno-chō 1143

#### **Put small home electronics into Collection box** (slot size:18cm x 40cm)

#### Collection box

- \*Don't put the other small home electronics except followings
- ※Remove batteries and throw them away as Large bulky garbage.

#### Major items to be collected

- Mobile phone Tablet terminals
- Mobile rechargeable batteries
- Portable music playersLaptop computers
- ●digital camera ●video camera ●game machine
- electronic dictionary calculator HDD

- The city cannot collect power cords/cables, accessories such as a coumputer mouse, and batteries other than small rechargeable batteries.
- ou can't take out any items from collection box once you have put in Before you dispose, please make sure what you are about to dispose.

#### Locations of collection boxes (5 places)

\*You can dispose anytime during office hours at any office.

Kameyama City Office, Honmaru-chō 577, Tel: 0595-82-1111

Seki Branch Office, Seki-chō Kozaki 919-1, Tel: 0595-96-1212

Kameyama Satoyama Kōen "Michikusa", Tsubaiso-chō 407-

XA part of collection day may differ from the above. Garbage will be collected occasionally on holidays as well. Please check an attached calendar for details.

## ····· How to put out garbage at the collection stations ·····

- Please put out garbage in the designated method at the designated collection station by 8:30 am on the designated collection day.
- Please do not put out garbage on any other days than the collection days, in the night, as well as after the city has collected the garbage. •
- Waste from business activities can not be collected at the collection station. Bring it directly to Sōgō Kankyō Center

When you bring the garbage to Sogo Kankyo Center, be sure to s eparate the garbage by category and put it in a transparent bag that can be confirmed its contents.

ODomestic waste

No charge required if the total amount waste you bring weights 350 kg or less per day.(It is only for people who have a registered address in the city and bring the garbage by themselves.)

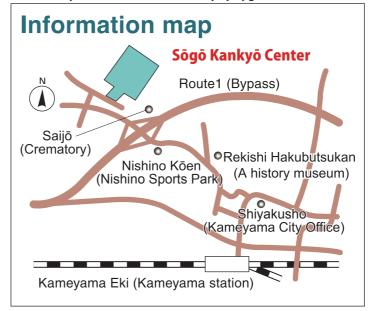
1,560 yen charged if the total amount waste you bring weights over 350 kg up to 400 kg.

510 yen charged per additional 100 kg if the total amount waste you bring weights over 400 kg.

**OWaste from business activities** 

160 yen per 10 kg of waste.

- Olndustrial waste that can be disposed of together with general waste to the extent permitted (Application required in advance.) 380 yen per 10 kg of waste.
- \*You cannot bring those products containing mercury such as fluorescent lamps, button batteries containing mercury, mercury thermometers, mercury sphygmomanometers.



**Business hours** 9:00 am - 12:00 pm 1:00 pm - 4:30 pm from Monday through Saturday and public holidays. Closed: Sundays,

the 3rd Saturdays of each month and when the Wednesdays falls on the holidays

Please feel free to ask us any questions.

Kameyama City Sōgō Kankyō Center Kankyō-ka(環境課) Kameyama-shi, Fuke-chō 442 TEL: 0595-82-8081 FAX: 0595-82-4435

